u n i b o x



## Ledge 135

## Ledge 200

Frame profile cross section - UA11866

Frame extension profile cross section - UA35076

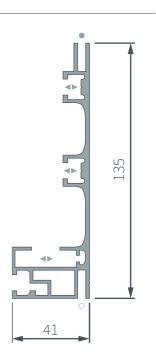
## 135mm deep LED lightbox, designed for high powered, even illumination.

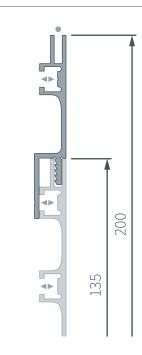
Ledge 135 creates engaging, impactful displays, that drive footfall, generate sales, and enhance brand awareness.


Created in sizes up to 3m x 50m, Ledge 135 is a backlit lightbox utilising replaceable tension fabric graphics, designed to be wall mounted or freestanding in larger sizes.

When used as a freestanding element, although this is a single-sided lightbox, textile graphics can be applied to the rear of the box to create a non-illuminated backdrop on the reverse side.

- = Graphic channel
- o = Optional non-illuminated graphic channel
- = Connector channel







**Quick specifications** • = Standard option / • = Optional get in touch for more information / - = Not available.

Frame			Applications				Graphic		PSU		Lighting Technology			Voltage		Systems	
Depth (mm)	Min Size (m)	Max Size (m)	Free Standing	Wall Mounted	Ceiling Hung	Column Wrap	Single Sided	Double Sided (Non-illminated one side)	Internal	External	Flexible LED Tape	PCB	LGP	12	24	Magnetik	
135	0.35 x 0.35	3 x 25+	0	•	0	_	•	0	•	•	•	•	_	•	•	_	